Charcoal Shipments (Tons)

1993-2013

Year	Regular Briquets	Instant Light	Total Briquets	Lump Charcoal (1)
1993	703,708	105,232	808,940	NA
1994	722,966	117,161	840,127	NA
1995	700,221	123,491	823,712	NA
1996	734,850	134,550	869,400	NA
1997	731,011	152,737	883,748	NA
1998	718,596	179,349	897,945	NA
1999	707,571	204,632	912,203	NA
2000	690,798	248,969	939,767	NA
2001	670,000	250,000	920,000	NA
2002	700,000	266,500	966,500	NA
2003	709,200	277,750	986,950	NA
2004	675,000	252,000	927,000	NA
2005	680,000	257,000	937,000	NA
2006	640,800	253,250	894,050	NA
2007	640,000	244,000	884,000	NA
2008	661,500	236,000	897,500	NA
2009	662,800	245,400	908,200	NA
2010	670,700	250,100	920,800	50,000
2011	651,300	239,600	890,900	50,150
2012	643,300	244,400	887,700	51,800
2013	598,100	232,720	830,820	60,090

NA -- Not Available

Average Retail Prices for Charcoal Products

2000-2013

Year	Regular Briquets (20 lbs)	Instant Light (20 lbs)	Lump (1) (20 lbs)
2000	$ 6.23	$ 10.99	NA
2001	$ 6.93	$ 11.22	NA
2002	$ 7.14	$ 11.32	NA
2003	$ 7.30	$ 11.35	NA
2004	$ 6.62	$ 10.99	NA
2005	$ 6.50	$ 12.00	NA
2006	$ 6.80	$ 13.23	NA
2007	$ 7.00	$ 14.25	NA
2008	$ 7.40	$ 14.85	NA
2009	$ 7.40	$ 14.85	NA
2010	$ 7.72	$ 15.38	$ 6.87
2011	$ 8.06	$ 15.59	$ 6.88
2012	$ 8.92	$ 15.23	$ 7.55
2013	$ 9.63	$ 15.84	$ 7.78

(1) Methodology used to develop lump charcoal estimates revised in 2012 to reflect new data sources and procedures. The new methodology was retroactivly applied to the 2010 through 2011 time period. Unfortunately, the new methodology cannot be applied before 2010.

Charcoal Shipments (Tons)
1993--2013

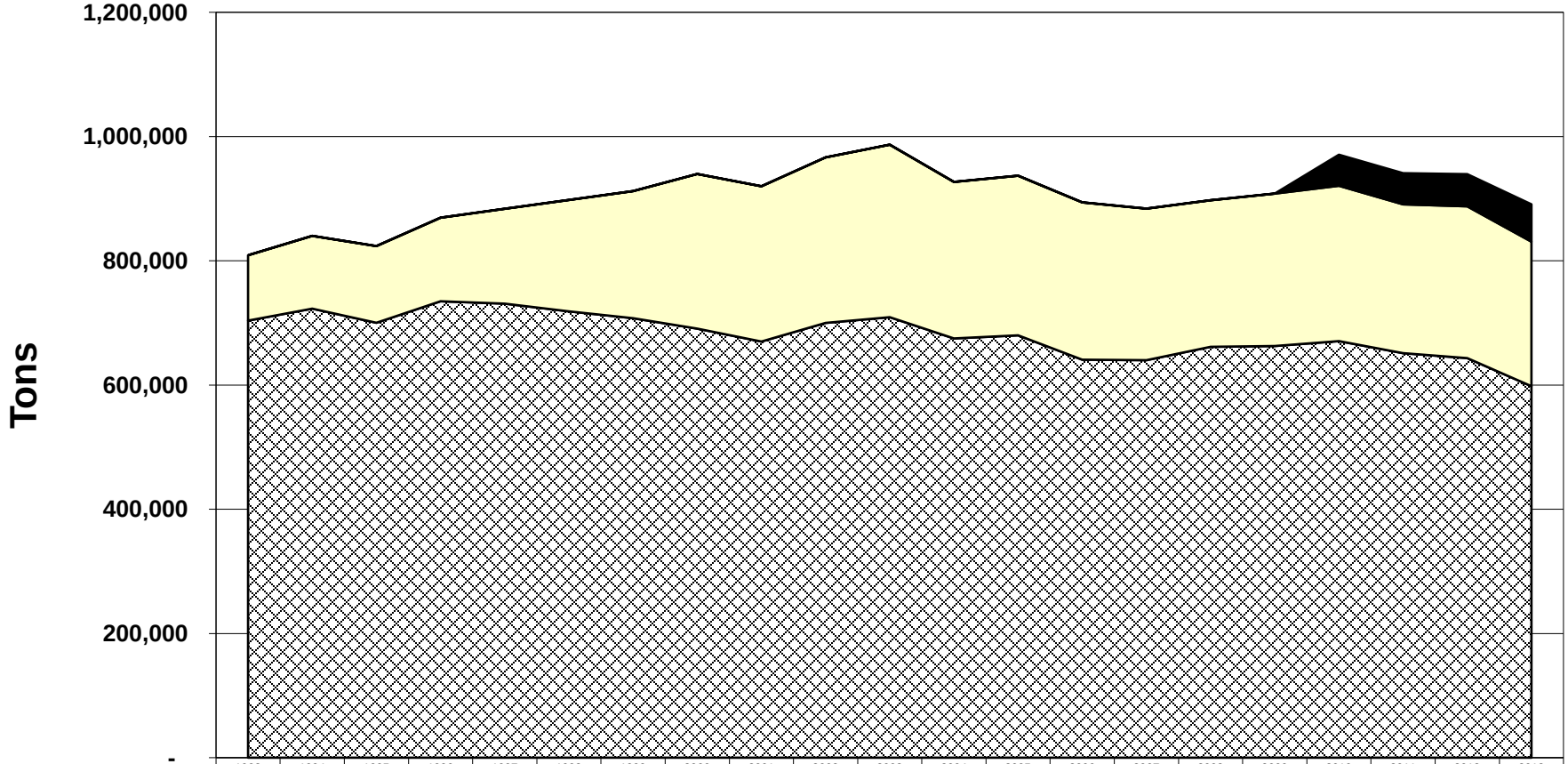

	1993	1994	1995	1996	1997	1998	1999	2000	2001	2002	2003	2004	2005	2006	2007	2008	2009	2010	2011	2012	2013
Lump Charcoal	-	-	-	-	-	-	-	-	-	-	-	-	-	-	-	-	-	50,000	50,150	51,800	60,090
Instant Light	105,232	117,161	123,491	134,550	152,737	179,349	204,632	248,969	250,000	266,500	277,750	252,000	257,000	253,250	244,000	236,000	245,400	250,100	239,600	244,400	232,720
Regular Briquets	703,708	722,966	700,221	734,850	731,011	718,596	707,571	690,798	670,000	700,000	709,200	675,000	680,000	640,800	640,000	661,500	662,800	670,700	651,300	643,300	598,100

Charcoal Shipments
1993--2013

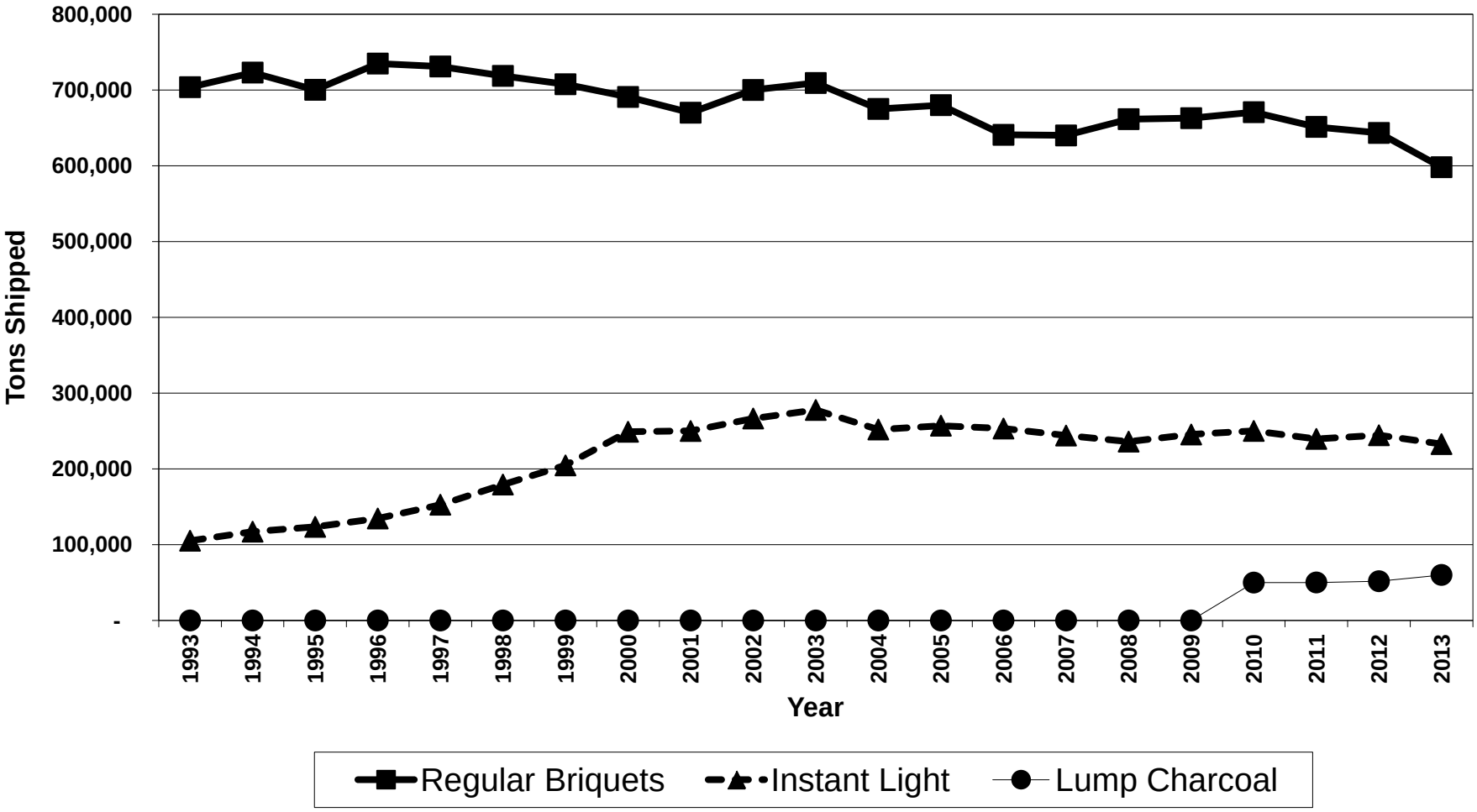

Charcoal Briquet Shipments
2013

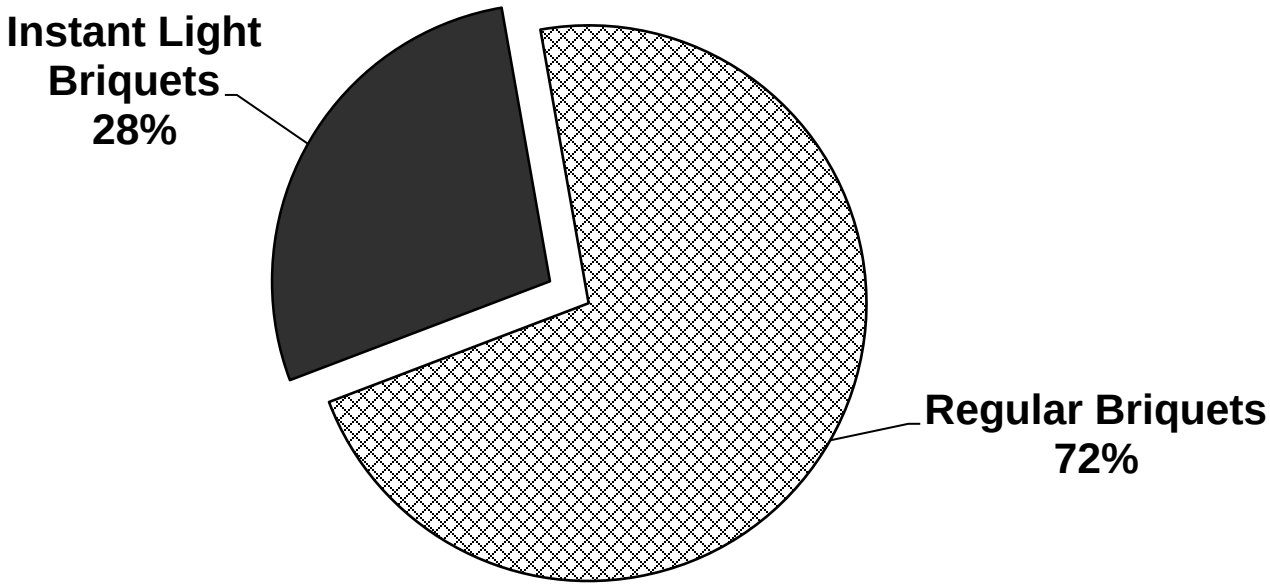

Total Briquet Shipments -- 830,820 Tons
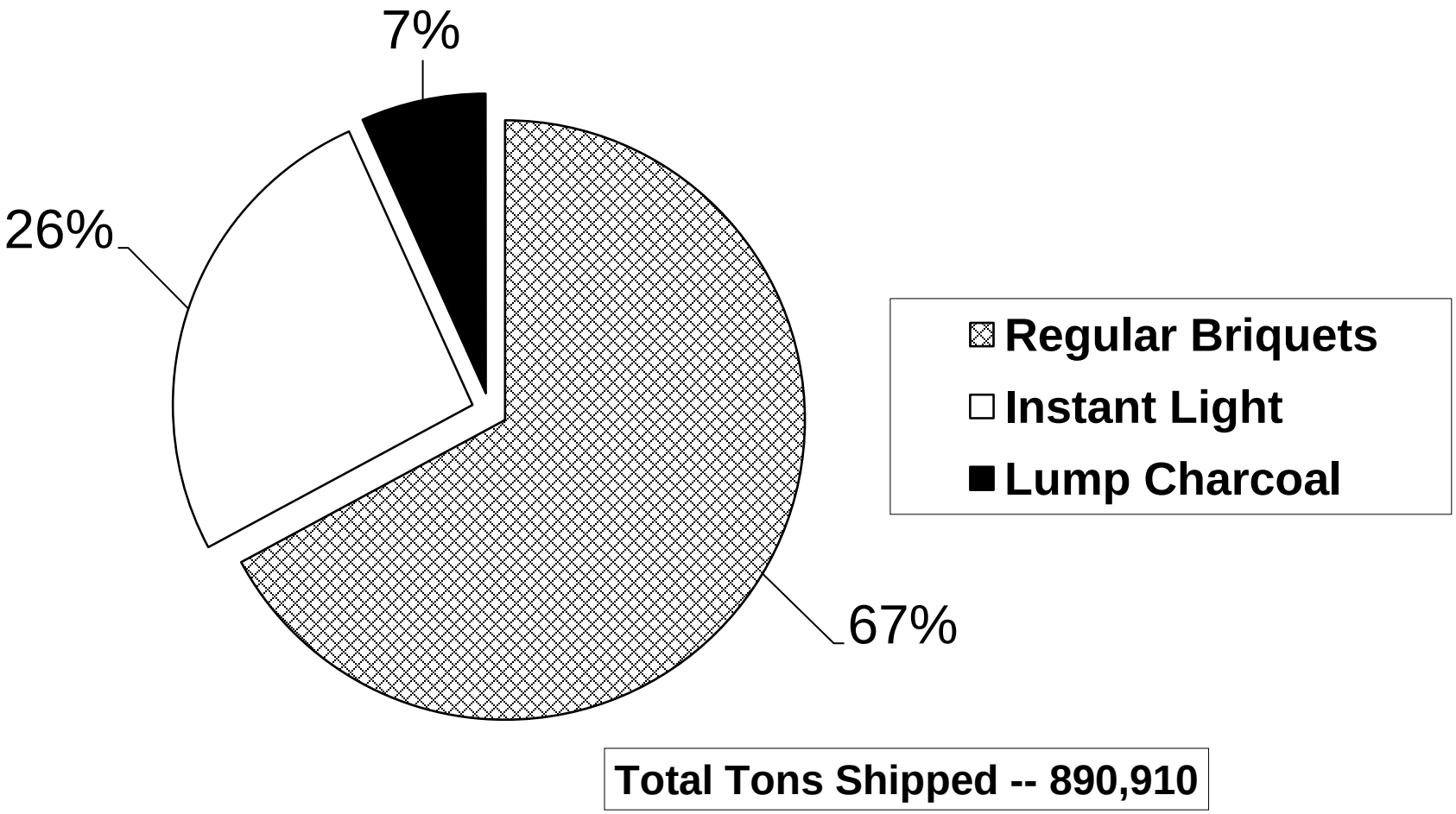
Total Tons of Charcoal Shipped
2013